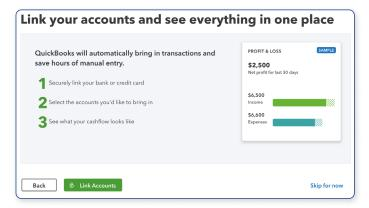


Modified on: Wed, Aug 16 2023 5:59 PM

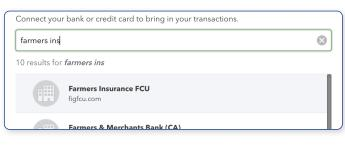
Intuit's **QuickBooks Online** uses **Express Web Connect** to add and update accounts for QuickBooks. **NOTE:** As an alternative, a file can be downloaded from Tulee and imported into Quickbooks Online (Web Connect).

IMPORTANT: QuickBooks Desktop (installed application) does NOT support Express Web Connect. It only supports Web Connect (file download and import).


TO ADD ACCOUNT TO QUICKBOOKS ONLINE



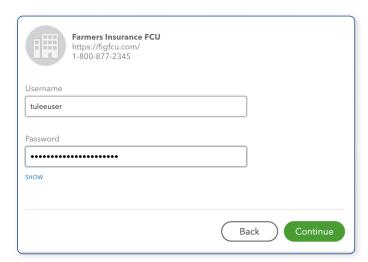
For New QuickBooks Online users, you are prompted to Link Accounts during the setup process.



In the *Search* box, enter **Farmers Ins** to find Farmers Insurance FCU. Click **Continue**.

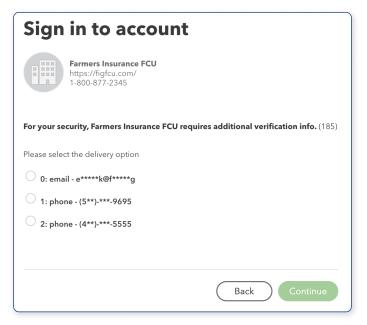


For Existing QuickBooks Online users, click on Find your bank from the main screen.



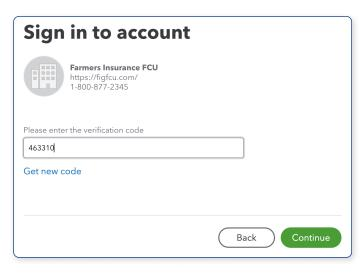
Sign in using your **Tulee username** and **password** to connect your accounts to QuickBooks Online. Click Continue.

QuickBooks Online — Express Web Connect



The connection requires a verification code to be sent. Select the method and click the OK button to continue.

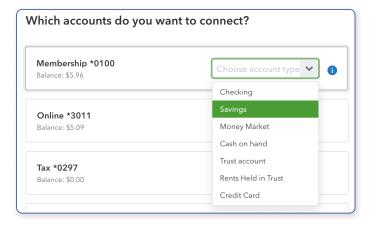
NOTE: Verification can only be sent via email or SMS. The call feature is not supported for QuickBooks Online.



6 Enter the received code and click Continue.

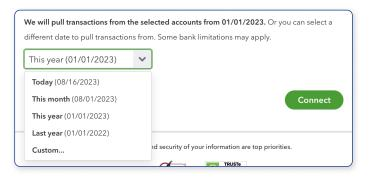


It will take a few minutes for your accounts to be retrieved by QuickBooks Online.




8 Click on each account you would like to connect and choose the account type from the dropdown. Once all accounts have been selected, scroll to the bottom of the list.

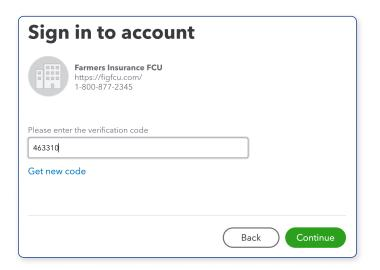
QuickBooks Online — Express Web Connect



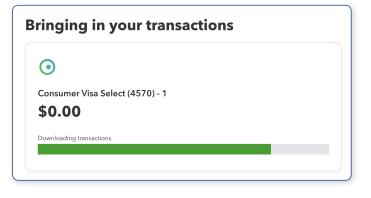
To change the default time period of transactions to pull, select your preference from the dropdown. Once ready, click Continue.



To connect the selected accounts, a 2nd verification code will be sent in order to complete the connection.



Enter the *received code* and click **Continue**.



12 It will take a few minutes for your accounts to be retrieved by QuickBooks Online.

Your accounts are now ready to use in QuickBooks Online using Express Web Connect.

